

38M EXPLORER





RSY BOATS

Rosetti Superyachts' fleet
comprises all projects
built in San Vitale,
RSY's shipyard,
each boat reflecting
the style and requirements
of its owner, enhanced by
the outstanding construction
quality and attention to detail
that Rosetti Superyachts
devotes to all projects.




OUR FACILITIES

San Vitale Shipyard, the historical Rosetti Marino facility located in the Italian port of Ravenna, is where all Rosetti Superyachts vessels are built and where the refitting services are performed. The spacious production shipyard covers a total area of 257.000 sqm. An area of 65.000 sqm is specifically dedicated to shipbuilding including berthage, mooring and covered surfaces encompassing approximately 17.000 sqm. The yard also includes two 25m by 100m construction sheds, 4.000 sqm pertaining to mechanical workshops, assembly areas with overhead cranes, pre-assembly areas with a permanent roof, 3 gantry cranes (1x100t and 2x35t) and a dry dock measuring 160m by 25m. The quay is 175m long with a 7.5m draft and from the Candiano canal has direct access to the Adriatic Sea. Rosetti Marino is certified to quality, environmental and safety standards ISO 9001, ISO 14001 e OHSAS 18001.



Building on the extensive expertise acquired by Rosetti Marino in the refitting of commercial vessels,
Rosetti Superyachts offers comprehensive refitting services for large yachts on its 160-metre long,
25-metre wide and 8,5-metre deep dry dock.








EXTERIORS

The RSY 38m EXP features sharp and modern exteriors with a straight bow, offering all the comfort and dedicated spaces of a more traditional yacht. Built with a steel hull and an aluminium super-structure, this Rosetti Superyachts displacement explorer is built to cruise long distances in complete safety.

With a beam of 8.85 metres and a gross tonnage of 432 GT, the RSY 38m EXP has volumes that are typical of larger yachts and her 700 square metres of space are divided almost equally between the interior and exterior. The exterior profile is classic in proportion but contemporary in style with tense, angular lines.























INTERIORS

MAIN DECK










The fresh contemporary interior styling of Emocean is based on joinery of light Creta oak and dark smoked oak. A key feature is the main lobby where a bespoke sculpture occupies pride of place in the stairwell.

Alternating glossy and opaque lacquers in light but warm tones are used for the furniture finishes.




The main salon has large windows and sliding doors that offer wide sea views, thanks also to the fact that the engine room ventilation shafts have been moved further forward. In addition, two large side sliding doors provide access to the cutaway bulwarks and the side decks. The space is divided into two main areas: a veranda-style seating area towards the stern and the dining area.







On the starboard side, a custom-designed wine cellar with a 150 bottle capacity acts as a divider between the guest areas and the master stateroom.








The owners' cabin is spacious and well distributed with a fixed side balcony, always on the starboard side, accessible through a sliding glass door. The master stateroom itself comprises a private office, large His & Hers bathrooms and a walk-in wardrobe.

The owner's bathroom features surfaces in marble with both a raw and brushed finish.


















LOWER DECK

On the lower deck is a beach club and four comfortable guest cabins (two twins and two doubles), as well as the crew accommodation (three cabins), a crew mess, pantry and pro-spec galley. Between the upper and main deck there is also a dedicated laundry and storage room.



























UPPER DECK










On the upper deck is located the main lounge area. The tender is stowed on the open aft deck, while a spacious partially shaded is dedicated to an al fresco lounge. The captain's cabin is located adjacent to the wheelhouse with integrated bridge overlooking a huge sun bed at the open foredeck.























SUN DECK

The 150-sqm sundeck features a jacuzzi pool with cascade, a large bar unit, dining facilities including a large table for 12 people with chairs and side seats and a gym area.












CREW AREA



Between the upper and main deck there is also a dedicated laundry and storage room. For complete independence at sea, the yacht has almost 3,000 litres of fridge-freezer space in the galley and the crew pantry and a technical room on the lower deck which hosts fuel and water tanks sufficient to guarantee long cruises.















RSY 38m EXP

ENGINES		
2 X MAN D2868 LE425 588 kW 2100 rpm	2 x 588 kW	2x 800 HP
2 X Reintjes WAF 344 reduction gears		
SPEED		
Maximum speed		13,5 knots
Cruising speed		11 knots
RANGE (Nautical Miles)		
Autonomy at 10 knots		5.000 m.n.
MAIN SIZES		
Length overall	38,15 m	125 ft 2 in
Length waterline	36,73 m	120 ft 6 in
Maximum Beam	8,85 m	29 ft 0 in
Depth	4,30 m	14 ft 1 in
Moulded draft	2,53 m	8 ft 4 in
Gross tonnage		432 GRT
Maximum number of guests on board		12

Exterior Design and Naval Engineering by Hydro Tec Interior design by BurdissoCapponi Yachts&Design

Photos: Alberto Cocchi NEO Visual Project – Andrea Bernabini Rosetti Archive

Concept and graphic design:

LNC

Printed in Italy November 2021

This document shall not constitute in any circumstances whatsoever any offer by the shipyard to any person or be incorporated into any contract. Any and all information contained in this document, including without limitation all technical data, performance, illustrations and drawings, are not contractual and refer to European standard models of motor yachts built by the shipyard and have been up-dated by the shipyard as of the date of issue of this document. The only valid technical reference or description is the specific parameters of each motor yachts cited only on purchase of the same. Therefore the only indications binding on the seller are contained solely in the sale agreement. This document is based on information available at the date of issue. Notwithstanding all efforts to insure accuracy, the information contained in this document may not cover all details, subsequent changes, not accurately foresee or report all possible scenarios. The shipyard reserves the right to modify its motor yachts and to substitute the manufacturers and/or the suppliers of any component and/or system and/or equipment and/or availability of supply, changes in laws and/or regulations applicable, technology, know-how, provided that any substituted component and/or system and/or equipment of the motor yachts shall be of equivalent or superior quality to that shown in this Brochure. Displays, photos, schemes, designs or examples contained in this document are solely and exclusively reproduced to highlight the information contained. Due to the different characteristics of each yacht, the shipyard declines any and all liability for any use thereof on the basis of the information contained in this document. This document and its contents may not be modified or altered, in whole or in part. The sale of this document and its contents is prohibited and no admitted.

Images may contain optional equipment or accessories, so do not necessarily comply with standard configuration.



Via Trieste 230 - 48122 Ravenna - Italy - T +39 0544 878111 - info@rosettisuperyachts.it - rosettisuperyachts.it